
GLENCORE

Payments to Governments Report 2021







Chief Financial Officer's introduction

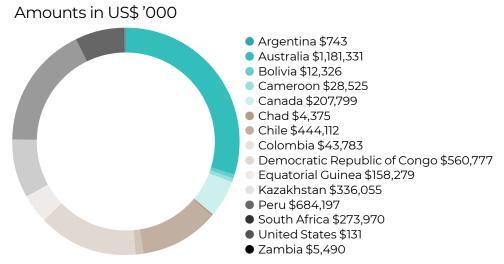
Our approach to tax and transparency External engagement

Welcome to Glencore's 2021 Payments to Government Report. This report aligns with the reporting requirements of Chapter 10 of the **EU Accounting Directive. It also** includes our commodity trading payments made to state-owned enterprises in Extractive Industry **Transparency Initiative**implementing countries for the purchase of oil and gas and minerals and metals.

Further information on our approach to transparency, including the disclosure of the beneficial owners of our independentlymanaged joint ventures, a list of entities where the Group owns more than 20% interest, and our active marketing sales/ purchase agents, is available at:

glencore.com/who-we-are/transparency

During 2021, we made payments to governments of US\$3,942 million, calculated in line with the requirements of the EU Accounting Directive



Our total payments to government were around US\$7.6 billion in tax, royalty and levy payments during 2021.

Our approach	
Overview of payments to governments made in 2021 Chief Financial Officer's introduction Our approch to tax and transparency External engagement	02 03 04
Our contribution	
How we contribute Contributing to the economy of Australia Contributing to the economy of Canada Contributing to the economy of the DRC Contributing to the economy of Kazakhstan Contributing to the economy of Peru Contributing to the economy of South Africa	0° 08 09 10 1
Our payments to governments	
Payments by countries Payments by government Payments by project Payments by region and commodity Extractive Industries Transparency Initiative Material advances and loans	1! 10 19 21 23 29
Additional information	
About this report Appendix One – Group Tax Policy Appendix Two – Detailed country disclosures Glossary Important notice Further information	3 3; 3; 3(







Chief Financial Officer's introduction

Our approach to tax and transparency External engagement

Chief Financial Officer's introduction

During 2021, our total payments to governments were around **US\$7.6 billion** in tax, royalty and levy payments.



I am pleased to introduce our annual Payments to Governments report, which aligns with the reporting requirements of Chapter 10 of the EU Accounting Directive.

Through our activities as one of the world's largest resource companies, with a presence at multiple stages of the commodity supply chain, and the payments we make to governments, we enable governments to realise value from their natural resources. Funds raised by governments from tax, royalty and levy payments can be used to finance public services, infrastructure and to invest in initiatives to improve the quality of life for their people.

Resolutions with US, UK and Brazilian **Authorities**

In May 2022, we announced that we had reached coordinated resolutions with authorities in the United States, the United Kingdom and Brazil of previously disclosed investigations into past activities in certain Group businesses related to

bribery, and separate US investigations related to market manipulation. Glencore cooperated with these investigations*.

These investigations identified serious cases of past misconduct in parts of our business. We acknowledge this is unacceptable behaviour that has no place in the Glencore of today.

We are committed to operating ethically and responsibly in all aspects of our business. We are determined to foster a culture of integrity, inclusivity and transparency wherever we operate, and at every level of Glencore.

We have invested significant resources to develop our Ethics and Compliance Programme. That work began before we knew of the investigations, and we are committed to continuously improving our programme.

Our commitment to fiscal transparency

We understand the detrimental impact of corruption on the capacity for regions and nations to fully realise rights and benefits due to them from resource development. We support efforts to combat corruption including through transparency initiatives.

We are strongly supportive of fiscal transparency, recognising the role it plays in encouraging the responsible management of revenues from extractive activities.

Glencore has been an active supporter of the Extractive Industries Transparency

Initiative (EITI) since 2011 and we engage with the FITI at both local and international

We acknowledge that we were a member of the EITI during the period when certain of the serious misconduct in the investigations occurred. As indicated above, we have taken substantial remedial measures as a result of the issues identified during the investigations, which includes significantly increasing our focus on transparency and commitment to the

We are committed to using the lessons learned from our investigations, not only to drive our own focus on ethical business practices, but also to help address the challenge of corruption in the extractive industry. As disclosed in our Ethics and Compliance report, we actively engage and support local anti-corruption and bribery efforts.

We are exploring how we can further support strengthening of anti-corruption measures and promote responsible business practices in countries where we operate. We will provide further updates on the steps we take to address these topics.

Our participation in EITI working groups and engagement with participants have helped us strengthen our approach to transparency, which we consider an essential element of these efforts.

In 2021, our engagement with the EITI focused on the following areas:





Chief Financial Officer's introduction

Our approach to tax and transparency External engagement

Chief Financial Officer's introduction continued

- We are supportive of the EITI and the objective of the EITI Association to make the EITI Principles and the EITI Standard the internationally accepted standard for transparency in the oil, gas, and mining sectors.
- We recognise the importance of company ownership information being publicly available. Disclosing this information enables a cleaner, fairer operating and investment environment and supports tackling corruption and financial crime. We provide beneficial ownership information on our operating ioint ventures across our industrial business.
- In September 2021, along with four other mining companies, we became a signatory to a statement by companies on beneficial ownership transparency. The commitments set out in this statement go beyond those made as an EITI supporting company.
- In addition, we are committed to not partnering or contracting with companies assessed as high corruption risk that decline to identify their beneficial owners, unless appropriate mitigation measures are implemented to reduce corruption risk. We have also publicly disclosed on our website, for the first time, details of our active marketing sales/purchase agents.
- Since 2019, we have publicly stated our commitment towards supporting and

- encouraging the disclosure of mining and exploration contracts with host governments. We believe that this type of contract transparency can support building trust and ensuring accountability in the sector.
- We welcome the EITI Standard's approach for contract transparency for EITI-compliant countries. Similarly, as a member of the International Council of Mining and Metals (ICMM), we support its Transparency of Mineral Revenues Position Statement, which includes a commitment to contract transparency.
- We are aware of increasing stakeholder interest in material loans repayable with product (also referred to as 'resourcebacked loans') and are supportive of the drive towards greater transparency in this area. We have disclosed relevant information on our resource backed loans, to the extent that the information is not commercially sensitive or confidential.

We have provided all the relevant disclosures on our contracts, beneficial owners, and resource backed loans.

2021 payments

During 2021, our total payments to governments, were around US\$7.6 billion. while almost US\$4 billion is reported pursuant to the EU Accounting Directive extractive industries' reporting requirements, including payments

relating to our ownership interest in the Antamina, Cerrejón and Collahuasi joint ventures. This compares, respectively, to a 2020 total of US\$5.8 billion and US\$2.1 billion under the EU reporting requirements. The year-on-year increase reflects increased production and commodity prices as the global economy recovered from the slowdown caused by the global pandemic in 2020.

In 2021, our global effective tax rate, when adjusting for significant items (primarily impairments, foreign exchanges adjustments and tax losses not recognised), was 33.5% (29.7% in 2020).

Our contribution to national governments and host countries goes beyond the taxes and royalties that we pay. During the year, we spent US\$6 billion on wages and benefits for the 135,000 people working for Glencore (including as contractors) and US\$68 million on initiatives that benefit the communities living around our operations.

We welcome your feedback on this report and our approach to transparency.

Steve Kalmin. Chief Financial Officer 30 June 2022

Governments

in taxes, royalties and other payments+

Global adjusted effective tax rate

33.5%

Employees

in salaries, wages, social security and other benefits

Communities

on initiatives supporting local community development

+ This should be read alongside the Basis of Reporting document, available on glencore.com.



Chief Financial Officer's introduction

Our approach to tax and transparency External engagement

Our approach to tax and transparency

We are committed to complying with all applicable tax laws, rules and regulations. We pay all relevant taxes, royalties and other levies in amounts determined by the legislation of relevant national, regional or local governments. We seek to maintain long-term, open, transparent and cooperative relationships with tax authorities in our host countries.

Tax transparency

We welcome fiscal transparency as it encourages the responsible management of revenues from our activities. We believe that countries that transparently and effectively allocate natural resource wealth for the benefit of their communities have the potential to attract greater, more responsible and longer-term business investment. It is imperative that businesses, governments and civil society work in partnership to support transparency.

Our global reach and presence in some higher-risk jurisdictions result in Glencore generally having to navigate enhanced complexity and uncertainty in accounting for income taxes, particularly the evaluation of tax exposures and recoverability of deferred tax assets.

Our Board Audit Committee regularly reviews with senior management our potential tax exposures alobally and the key estimates taken in determining the positions recorded. including the status of material communications with local tax authorities and the carrying values of deferred tax assets.

Intra-group transactions

The Glencore group comprises separate legal entities established in many jurisdictions. Like many multinational enterprises, our business activities are co-ordinated (in terms of personnel, assets and capital) on a worldwide

Our global nature necessitates us apportioning overall group profitability between our operating jurisdictions. International tax law and in particular the OECD Transfer Pricing Guidelines (Guidelines) and Article 9 of the OECD Model Tax Convention, governs this process. These require that individual entities within the Group transact with each other at the same price that they would if they were independent parties and in due recognition of the true value to be accorded to the transaction.

The purpose of this apportionment and of the Guidelines is twofold: for the fair division of Group profit to enable the levying of tax according to where it is earned; and to ensure that the same profit is taxed only once.

Our Group Tax Policy commits us to not engineer structures or transactions that exploit transfer-pricing rules by artificially 'transferring' profit into lower tax jurisdictions. We trace all intragroup transactions to value-adding commercial activities.

Reflecting the complexity of the Group's operations, and the legitimate concern of tax administrations to collect the full amount due to them, our transfer pricing should be subject to scrutiny and even occasional dispute.

We approach both scrutiny and dispute in a fair and transparent manner, but we resolutely defend the principle that profit must be taxed only once and that tax administrations are as bound in law by the Guidelines as we are.

'Tax havens'

Although there is no universally applied definition of the term 'tax haven', it is generally understood to refer to a jurisdiction that imposes little or no tax on income or profits. In recent years, governments, the media and the public at large have raised legitimate questions regarding the alleged diversion of business profits by multinational enterprises into tax havens mainly to avoid paying local taxes.

We do not undertake any such activity. Both our Group Tax Policy and our adherence to the Guidelines forbid the allocation of profit to jurisdictions that do not provide value-adding activities and do not have any real commercial substance.

Nevertheless, we continue to make use of companies incorporated in what would be termed tax neutral or tax haven jurisdictions. Where that occurs, it is always for a specific purpose and the companies used can be referred to as special purpose vehicles (SPVs). Glencore primarily uses SPVs for two broad purposes:

1. As intermediate holding companies (to hold single investments, groups of similar investments or joint venture investments for accounting, administrative, governance or legal convenience).

2. As parties to a legal contract with a non-Group member where it is necessary that the SPV has no other function.

Our continued use of SPVs is to serve a commercial or administrative purpose, has no tax motivation and is fiscally transparent, i.e., it generates neither a tax saving nor expense. For this reason, when we need to establish an SPV, it is often in a tax-neutral jurisdiction, as tax in these cases is an irrelevance.

We have undertaken a review of all entities established in 'tax haven' jurisdictions with the intention of consolidating or liquidating as many as possible. Where it is not possible to do this, these entities usually adopt tax residence in a non-tax haven jurisdiction where the Group can establish enhanced local substance.

As a result of this review, we have removed from our Group structure many tax havenincorporated companies, or established their tax residence in Switzerland, the UK or another non-tax haven jurisdiction. This review continues to be a focus during 2022.



Chief Financial Officer's introduction

Our approach to tax and transparency External engagement

External engagement

We are committed to transparent and constructive dialogue with our stakeholders. We recognise that this is an evolving space and that by understanding a range of external perspectives, we can improve our standards of corporate governance and disclosure.

Throughout the year, we engaged with a variety of organisations on tax and transparency matters.

Extractive Industries Transparency Initiative

The Extractive Industries Transparency Initiative (EITI) is a multi-stakeholder initiative supported by countries, NGOs and companies in the extractives and commodities trading sector. It promotes open and accountable management of extractive resources. Glencore has been a supporting company since 2011, being active in the extractives as well as the commodity trading industry.

We also take an active role in the EITI's Working Group on Transparency in Commodity Trading, a multi-stakeholder group that works towards increasing transparency in commodity trading.

Our assets in EITI-implementing countries support the ongoing development of the EITI in country, by contributing to national reports with local EITI disclosures, participating in EITI multi-stakeholder groups and engaging in policy consultation processes where applicable.

In 2021, the EITI's International Secretariat completed an assessment of companies' adherence to EITI company expectations. This assessment included commodity traders who form part of the EITI companies' constituency. Glencore was assessed as meeting all expectations, with good practices noted for our disclosure of payments in EITI implementing countries and beneficial ownership transparency.

During the year, we also participated in the EITI's work to develop guidance on reporting on resource-backed loans.

International Council on Mining & Metals

We are an active member of the International Council on Mining and Metals (ICMM). The ICMM is an international organisation made up of 27 mining and metals companies and 38 regional and commodities' associations. Its members are committed to strengthening the industry's environmental and social performance and enhancing mining's contribution to society.

Through our membership of the ICMM's Mineral Resource and Tax Working Groups. we collaborate with our peers to address natural resource governance challenges and improve the transparency of mineral revenues - including their management, distribution or spending.

In 2021, the Mineral Resource Working Group worked on an ICMM position on contract transparency. The new member commitment on contract transparency was published in December 2021, committing ICMM member companies to disclose all mineral development contracts granted or entered into from 1 January 2021.

Investors, analysts and banks

Transparency and disclosure are of great interest to our shareholders and representatives of financial institutions. As part of our Annual Report process, we review and revise our approach to presenting information that is of interest to these stakeholders. During 2021, in addition to meeting our regulatory reporting obligations. we also provided periodic operational, financial and markets update to investors. We also participated in conferences and other events where we provided relevant disclosure and information.

Civil Society and Non-Governmental **Organisations**

We regularly engage with civil society groups and NGOs that have a particular focus on transparency and advancing disclosure. In addition to working with these organisations to understand better the developments in the transparency space, we welcome feedback from these organisations on our Payments to Governments Report.



Contributing to the economy of Australia Contributing to the economy of Canada Contributing to the economy of the Democratic Republic of the Congo

Contributing to the economy of Kazakhstan Contributing to the economy of Peru

Contributing to the economy of South Africa

Our contribution

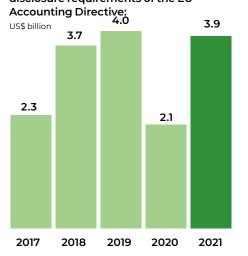
Mining activities can make a significant contribution to the national, regional and local economies in which they operate, through the provision of employment and training, tax, royalty and levy payments, local procurement, social development and environmental stewardship. Our aim is to minimise negative impacts from our activities and to build partnerships to support sustainable development and growth.

How we contribute

We pay all relevant taxes, royalties and levies required by local and national regulation in our host countries. The payments we make to the governments of the countries in which we operate include local, national, sales and employment taxes, government royalties and licence and permitting fees.

In addition, we contribute to local economies through our use of local suppliers, wages and employee benefits, voluntary support of socioeconomic initiatives such as health and education projects and infrastructure development.

Payments calculated in alignment with the disclosure requirements of the EU



Local employment and skills development

We prioritise employing people from the regions close to our industrial assets. We provide families with livelihoods via direct employment at our assets and indirect employment via contractors and our use of local suppliers. During 2021, 96% of our workforce was local to our operating countries.

Local procurement and enterprise development

Where possible, we use local suppliers (suppliers located in the same country as our industrial assets) and support the development of local businesses to drive local economic diversification and to help our host governments fulfil their own development objectives. During 2021, over 80% of our global procurement spend was with suppliers and contractors located in the countries where we operate. More than 125,000 people benefited from our enterprise development and economic diversification investments.

Societal contribution

Our community development programmes reduce dependency on our industrial assets, encourage self-reliance and contribute to sustainable regional growth. In

remote and underdeveloped areas, we install infrastructure, such as roads, water, sanitation and electricity. which is often shared as appropriate with local communities. In 2021, we spent US\$68 million on programmes supporting local community development, which included nearly US\$10 million on enterprise development and economic diversification of local entrepreneurs.

Payments to governments and tax transparency

We pay all relevant taxes, royalties and other levies in amounts determined by the legislation of relevant national, regional or local governments. We welcome transparency in the redistribution and reinvestment of these payments. In 2021, our payments to governments totalled US\$7.6 billion, reflecting the taxes, royalties and other levies we pay in the relevant countries for our marketing and industrial activities.

Contributing to the economy of Australia Contributing to the economy of Canada Contributing to the economy of the Democratic Republic of the Congo

Contributing to the economy of Kazakhstan Contributing to the economy of Peru

Contributing to the economy of South Africa

Contributing to the economy of Australia

We have operated in Australia for over 25 years and hold significant interests in industrial assets operating across a range of commodities. We are a major Australian employer, with around 17,000 people working across businesses that include coal, copper. cobalt, nickel, oil and zinc.

Within many of our Australian operations, we explore and source the commodity; produce it; process and refine it; market and blend it; and ultimately handle, store and transport it to our customers around the world.

Advancing carbon capture use and storage in partnership with the Australian government

Glencore has been a long-term supporter of carbon capture use and storage (CCUS) technology to reduce emissions and service a low emission economy. The International Energy Agency views CCUS as a 'key technology' in the global transition to a low-carbon economy.

Our wholly owned Carbon Transport and Storage Company (CTSCo) Project aims to demonstrate CCUS on an industrial scale and is focused on: capturing CO₂ from a coal-fired power station in Queensland; and permanently storing the CO₂ deep underground. The AUD210 million test injection project is one of Australia's most advanced onshore CCUS projects.

The CTSCo Project has the potential to:

- store significant volumes of CO2 to reduce existing and future sources of industrial emissions
- improve energy security for the National **Electricity Market**
- maintain and grow jobs in regional Oueensland
- · enable future industries including hydrogen production
- contribute to Australian and Queensland Government climate and emission reduction goals.

We welcome the Australian Government's decision to award up to AUD35 million to the CTSCo Project, announced in April 2022. In addition to funding from Glencore, the Project has industry funding support from Low Emissions Technology Australia.

2021 payments to the Australian economy

Capital expenditure

(US\$ million)

2020:960

Total payments to government

(US\$ million)

2020: 1,862

Employees and contractors

2020: 17.000

Community social investments

(US\$ million)

2020: 6.3







Contributing to the economy of Australia Contributing to the economy of Canada Contributing to the economy of the Democratic Republic of the Congo

Contributing to the economy of Kazakhstan Contributing to the economy of Peru

Contributing to the economy of South Africa

Contributing to the economy of Canada

Our Canadian industrial assets span four provinces and include nickel, copper and zinc mining and processing operations and projects, as well as a technical business, Expert Process Solutions (XPS), which serves the global metals industry.

Our Horne Smelter, established in 1927, is the only copper smelter in Canada and is the largest and most advanced recycling plant of its kind in North America. In 1931, the CCR refinery opened in Quebec, which processes the copper produced by the Horne Smelter, and provides services to metal producers, mines, copper smelters and other refineries. CCR is the only copper refinery in Canada and has an integrated precious metals refining plant.

Working in partnership with our Inuit communities

Raglan Mine spans an area of nearly 70 kilometres and is located at the extreme limit of Northern Ouebec. Since its inception. Raglan Mine has sought to work constructively with its local Inuit partners, a relationship that is enshrined in the Raglan Agreement.

Raglan Mine is the first Canadian mining company to have signed an Impact and Benefit Agreement (IBA) with an Aboriginal group. The Raglan Agreement was signed in 1995 by Raglan Mine and five Inuit partners.

This comprehensive socio-economic agreement has provisions for:

- Training and hiring members of the surrounding communities
- Protecting the environment and lessening the impacts of mining activities on the land
- Giving preference to Inuit businesses when awarding contracts
- Monitoring the implementation of the Raglan Agreement through the Raglan Committee
- Profit-sharing and other financial aspects

The Raglan Agreement has been used as a point of reference for other agreements between Aboriginal groups and the mining industry and other industrial sectors.

2021 Payments to the Canadian economy

Capital expenditure

(US\$ million)

2020:544

Total payments to government

(US\$ million)

2020: 254

Employees and contractors

2020: 5.500

Community social investments

(US\$ million)

2020: 1.8





Contributing to the economy of Australia Contributing to the economy of Canada Contributing to the economy of the Democratic Republic of the Congo

Contributing to the economy of Kazakhstan Contributing to the economy of Peru

Contributing to the economy of South Africa

Contributing to the economy of the Democratic Republic of the Congo

We have been present in the Democratic Republic of the Congo (DRC) since 2008. We own and operate two large-scale copper and cobalt mines. Kamoto Copper Company SA (KCC), a joint venture with Gecamines, in which we hold 75%, and Mutanda Mining SARL (MUMI).

To date, we have invested over US\$8 billion in the development of MUMI and KCC. Our presence has contributed to the establishment and expansion of a robust extractives sector, created thousands of jobs, supported the development of the local economy and delivered socio-economic benefits to the Lualaba region. Through our Enterprise Development Programme (EDP), we are helping to develop the next generation of Congolese businessmen and women that will spearhead the local economy.

Partnering for a better future

We believe that the private sector can play an important role in establishing the DRC as a global mining giant. There can be no talk of a just energy transition without responsibly sourced metals and minerals from the DRC.

We partner with the DRC government on strategic projects that are crucial to driving further economic activities in the country. Through a US\$450 million finance investment, we supported the rehabilitation of two turbines at the INGA dam and other strategic infrastructure projects, enabling the generation of 450 megawatts, with 50 megawatts being made available to the population of Kolwezi.

Our social investments amount to more than US\$4 million per year. MUMI has committed to spending US\$13 million on social development initiatives in Lualaba over the next five years.

We believe that legal and legitimate artisanal and small-scale mining (ASM) can play an important and sustainable role in the DRC economy and co-exist alongside large-scale mining when carried out responsibly and transparently. We are a founding member of the Fair Cobalt Alliance (FCA), which works to positively transform ASM in the DRC. We host a yearly summer camp to encourage youth to pursue careers outside of illegal ASM activity. Between 2016 to 2021, over 55 000 children have passed through this initiative.

2021 Payments to the **DRC** economy

Capital expenditure

(US\$ million)

2020: 331

Total payments to government

(US\$ million)

2020: 424

Employees and contractors

2020: 14.500

Community social investments

(US\$ million)

2020: 4.1





Contributing to the economy of Australia Contributing to the economy of Canada Contributing to the economy of the Democratic Republic of the Congo

Contributing to the economy of Kazakhstan Contributing to the economy of Peru

Contributing to the economy of South Africa

Contributing to the economy of Kazakhstan

Our presence in Kazakhstan is through Kazzinc, in which we have a 70% interest. Kazzinc is a major fully integrated zinc producer that also mines copper, precious metals and lead. Kazzinc operates in several regions in the country and employs over 25,000 workers, including contractors.

Kazzinc's precious metals refinery is certified to produce London Bullion Market Association (LBMA) certified gold and silver. This certification promotes refining standards and the development of good trading practices.

Supporting local enterprises

Kazzinc supports and promotes local enterprises. Each year, it concludes around 2,000 contracts and agreements with Kazakh companies. It has supported the development of and maintains an ongoing cooperation with more than 2,800 Kazakhstan-based enterprises. The value of long-term agreements with local partners is over KTZ100 billion.

Kazzinc sponsored the regional qualifying round for the Business Women KZ Association's national competition, "Business Lady Qazaqstan", which promotes female entrepreneurs in Kazakhstan.

The competition revealed the business potential and creativity of the contestants. Zhanna Soltanbekova, a mother of three children and a social entrepreneur, won the qualifying stage of the contest. She is the founder of a centre for adaptive sports for children requiring special attention. Mrs Soltanbekova will represent Ust-Kamenogorsk at the national contest.

2021 Payments to the Kazakhstan economy

Capital expenditure

(US\$ million)

2020: 392

Total payments to government

(US\$ million)

2020: 447

Employees and contractors

2020: 25.000

Community social investments

(US\$ million)

2020:36.5





Contributing to the economy of Australia Contributing to the economy of Canada Contributing to the economy of the Democratic Republic of the Congo

Contributing to the economy of Kazakhstan Contributing to the economy of Peru

Contributing to the economy of South Africa

Contributing to the economy of Peru

Our Peruvian assets include:

- The Antapaccay copper operation located in the Cusco region of southern Peru
- A controlling interest in Volcan Compañia Minera SAA, which has six operating mines and one oxides operation in Peru's Central Highlands
- A 97.6% interest in Los Quenuales, which operates the Iscaycruz and Yauliyacu zinc-lead mines and concentrator plants located in the Central Highlands of Peru
- A 33.8% stake in the independently managed Antamina joint venture, which owns a copper-zinc mine located in the Andes in northern Peru
- Perubar SA, based in Callao region, provides storage services, loads mineral concentrates and manages and rents warehouses at Peru's largest and most important port.

Supporting community companies

Antapaccay is supporting the development of community-based companies to enable them to become its suppliers. It works with these companies on identifying and progressing opportunities, which in turn creates employment and other benefits within the surrounding communities.

Antapaccay identifies companies suitable for participation in its local procurement programme. The companies then undergo an evaluation that assesses their:

- Economic capacity
- Experience
- · Existing facilities, such as machinery and equipment
- Technical capacity and workforce skills

The findings from the evaluation enables Antapaccay to understand each company's structure and enhancement opportunities, and to identify how best to contribute to its development through strengthening the areas that will generate the greatest business benefit.

To date, the local companies that have participated in the programme include those that are involved in:

- Manufacture, assembly and repair of metal structures
- Road freight transport
- Moving soil
- Cleaning and maintaining buildings
- Mechanical maintenance
- Installation of pipe systems and thermofusion welding
- Civil works

The companies that join Antapaccay's procurement programme are regularly evaluated to ensure they are meeting Antapaccay's responsible sourcing standards. Part of the evaluation process includes identifying where training is needed to ensure the company remains competitive with a sustainable business strategy. Participating in the programme has also enabled some of the companies to expand their business through attracting additional customers.

In 2021, Antapaccay worked with 62 community-based companies, spending Sol 188.5 million on local procurement.

2021 Payments to the Peruvian economy⁺

Capital expenditure

(US\$ million)

2020: 204

Total payments to government

(US\$ million)

2020: 220

Employees and contractors

2020:16.500

Community social investments

(US\$ million)

2020: 16.4

+ Excludes economic contributions made relating to Glencore's proportionate ownership interest in the independently-managed Antamina joint venture





Contributing to the economy of Australia Contributing to the economy of Canada Contributing to the economy of the Democratic Republic of the Congo

Contributing to the economy of Kazakhstan Contributing to the economy of Peru

Contributing to the economy of South Africa

Contributing to the economy of South Africa

Glencore has been present in South Africa since 1974. Today, our ferroalloys and coal commodity businesses have assets in three provinces (Mpumalanga, Limpopo and Northwest). In 2021, our South African coal assets included four complexes that produce thermal coal for export and domestic power generation.

Through our 79.5% stake in the Glencore-Merafe Chrome Venture, we have interests in five chrome and one silica mines and four operating ferroalloys smelter complexes. We also have, through our majority shareholding stake in the Rhovan-Bakwena Vanadium Venture, an open-cast mine and smelter complex, which mainly produces ferrovanadium and vanadium pentoxide.

We also hold a 72% interest in Astron Energy, a leading supplier of petroleum products in South Africa and the operator of a crude oil refinery in Cape Town and a lubricants manufacturing plant in Durban.

Empowering local business

In South Africa, we are supporting local Small, Medium and Micro-sized enterprise's (SMME) development through our Enterprise and Supplier Development (ESD) hubs.

We target establishing ESD hubs in major mining communities with a lack of employment opportunities and skills shortages to support sustainable economic growth. We recognise that small businesses are an integral part of revitalising local economies and have the potential to alleviate socio-economic challenges. Our ESD hubs can support the growth of these businesses with the ambition of enabling them to compete in our supply chain opportunities.

The ESD hubs target a variety of small businesses with a special focus on companies that have a minimum 51% black-owned, a minimum 51% black women-owned or 18-35-year-old black youth-owned. Through the hubs, young people and women have benefited from the financial guidance and skills support, allowing them to be economically active and to grow their businesses.

In addition to the ESD hubs, our Supplier Portals enable local black-owned businesses to register their business profiles and access procurement opportunities. Those who register may qualify for business support and advice, helping to create employment and business opportunities that build capacity, skills and expertise.

The portal is supported by a one-year **Enterprise Development Training Programme** that equips small businesses with the right knowledge and expertise to grow their businesses. The programme covers various modules such as: strategic planning, an introduction to a step-by-step guide to Glencore's tendering process, financial management, and legal and administrative aspects of business. On successfully completing the training programme, SMMEs can participate in Glencore's supply chain.

2021 payments to the South African economy

Capital expenditure

(US\$ million)

2020: 296

Total payments to government

(US\$ million)

2020: 1,406

Employees and contractors

2020:18.500

Community social investments

(US\$ million)

2020:6







Material advances and loans repayable with product Payments by countries Payments by government Payments by project Payments by region and commodity Extractive Industries Transparency Initiative



Our payments to governments





Payments by government

Payments by project

Payments by region and commodity

Extractive Industries Transparency Initiative Material advances and loans repayable with product

T.....

Payments by countries¹

The information below has been prepared in the manner outlined in the About this report section on page 31.

Amounts in US\$ '000 Country	Production Entitlements 2021	Taxes on Income ² 2021	Royalties 2021	Fees 2021	Infrastructure improvements 2021	Total EU Transparency Directive 2021	Customs/ Import/ Excise/Export tax and duties 2021	Payroll taxes ³ 2021	Taxes and duties relating to non-extractive activities plus other taxes4 2021	Payments not included in Sustainability Report ⁵ 2021	Total 2021
Argentina ⁶	-	172	571	-	-	743	1,045	2,995	4,471	-	9,254
Australia	-	371,800	778,786	30,296	449	1,181,331	591,647	208,484	496,533	-	2,477,995
Bolivia	-	838	11,488	-	-	12,326	810	5,391	8,021	-	26,548
Cameroon	21,585	6,940	-	-	-	28,525	-	15	121	(21,585)	7,076
Canada	-	206,910	-	889	-	207,799	-	41,914	175,569	-	425,282
Chad	996	-	1,379	2,000	-	4,375	-	287	3,263	(2,996)	4,929
Chile	-	443,554	=	559	-	444,112	-	4,343	44,523	(429,000)	63,978
Colombia	-	9,224	34,144	266	149	43,783	-	1,248	8,059	(51,154)	1,936
Democratic Republic of the Congo	-	299,430	175,682	142	85,523	560,777	214,303	38,410	42,660	-	856,150
Equatorial Guinea	104,012	4,826	49,251	190	-	158,279	155	291	1,384	(127,955)	32,154
Kazakhstan	-	198,828	136,981	245	-	336,055	2,960	53,358	66,080	-	458,453
Peru	-	552,525	124,439	7,233	-	684,197	-	21,335	62,929	(404,425)	364,036
South Africa	-	212,209	61,761	-	-	273,970	-	7,489	1,791,000	-	2,072,459
United States	-	-	-	131	-	131	-	8,005	61,865	-	70,002
Zambia ⁶	-	-	5,490	-	-	5,490	201	16	135	(5,691)	151
Rest of the World		_	-	-	-	-		201,784	559,629	-	761,413
Total	126,593	2,307,256	1,379,973	41,951	86,121	3,941,893	811,121	595,365	3,326,245	(1,042,806)	7,631,818

¹ The reports are not corrected for rounding.

² Taxes on income include income taxes paid in Colombia, Peru and Chile relating to Glencore's proportionate ownership interest in independently-managed joint ventures (Cerrejón, Antamina and Collahuasi) amounting to a total of US\$855 million.

³ Payroll taxes include payments made by the employer only; payments made by employees amounted to a total of US\$1,194 million.

⁴ Taxes and duties paid relating to non-extractive activities are considered without payroll tax. Other taxes include: wealth tax, stamp duties, transfer tax, environmental tax and other taxes according to local law.

⁵ Payments not included in the 2021 Sustainability Report are primarily payments relating to Glencore's proportionate ownership interest in certain joint ventures noted above. These were necessarily not part of the scope of the 2021 Sustainability Report, which aligns with the Group's statutory financial reporting.

⁶ Minera Aguilar and Mopani were disposed of in 2021.

Payments by government

Payments by project

Payments by region and commodity

Extractive Industries Transparency Initiative Material advances and loans repayable with product

Payments by government

Amounts in US\$ '000	Production Entitlements 2021	Taxes on Income ¹ 2021	Royalties 2021	Fees 2021	Infrastructure improvements 2021	Total 2021
Argentina ²						
National - Administración Federal de Ingresos Públicos (AFIP)	-	172	-	-	-	172
Regional - Jujuy Province - Secretaría de Minería	-	-	571	-	-	571
	-	172	571	-	-	743
Australia						
National - Australian Taxation Office (ATO)	-	371,800	-	-	-	371,800
Regional - New South Wales - Office of State Revenue	-	-	395,153	8,418	-	403,571
Regional - Northern Territory - Territory Revenue Office	-	-	7,475	3,141	-	10,616
Regional - Queensland - Office of State Revenue	-	-	357,972	13,279	-	371,251
Regional - Western Australia - Office of State Revenue	-	-	18,186	5,458	-	23,644
Local - Cloncurry Shire Council	-	-	-	-	449	449
	-	371,800	778,786	30,296	449	1,181,331
Bolivia						
National - Servicio de Impuestos Nacionales (SIN)	-	838	-	-	-	838
Regional - La Paz - Gobierno Departamental de La Paz	-	-	60	-	-	60
Regional - Oruro - Gobierno Departamental de Oruro	-	-	4,485		-	4,485
Regional - Potosí - Gobierno Departamental de Potosi	-	-	6,943	-	-	6,943
	-	838	11,488	-	-	12,326

Amounts in US\$ '000	Production Entitlements 2021	Taxes on Income ¹ 2021	Royalties 2021	Fees 2021	Infrastructure improvements 2021	Total 2021
Cameroon						
National - Public Treasury	-	6,940	-	-	-	6,940
National - Hydrocarbons Corporation	21,585 ³	-	-	-	-	21,585
	21,585	6,940	-	-	-	28,525
Canada						
National - Canada Revenue Agency - Receiver General for Canada	-	90,801	-	-	-	90,801
Regional - British Columbia - Ministry of Finance	-	-	-	416	-	416
Regional - Ontario - Ministry of Finance	-	15,740	-	110	-	15,850
Regional - Quebec - Ministry of Finance	-	100,369	-	363	-	100,732
	-	206,910	-	889	-	207,799
Chad						
National - Ministry of Petroleum and Energy	9964	0	1,379 5	0	0	2,375
National - Public Treasury	0	0	0	2,000	0	2,000
	996	0	1,379	2,000	0	4,375

- 1 Taxes on income include income taxes paid in Colombia. Peru and Chile relating to Glencore's proportionate ownership interest in independently-managed joint ventures (Cerrejón, Antamina and Collahuasi) amounting to a total of \$855 million.
- 2 Minera Aguilar and Mopani were disposed of in 2021.
- 3 Comprises of production entitlement of 310k barrels (bbls) lifted at Government Sales Price. Production entitlement which is paid in kind, includes all streams of production payments to the state and state NOC for volumes lifted. Under the production sharing contract, production entitlement is calculated on a production volume basis, however, payments are tied to lifted volumes.
- 4 Comprises of production entitlement of 15k bbls lifted at market price. Production entitlement, which is paid in kind, includes all streams of production payments to the state and state NOC for volumes lifted, excluding royalties. Under the respective production sharing contracts, production entitlements and royalties are calculated on a produced volume basis. However since payments are tied to lifted volumes, the split of total lifted volumes between lifted production entitlements and lifted royalties has been approximated.
- 5 Comprises royalties of 20k bbls lifted at market price. Royalties represent a percentage of production paid in kind to the government of Chad. Under the respective production sharing contracts, production entitlements and royalties are calculated on a produced volume basis. However since payments are tied to lifted volumes, the split of total lifted volumes between lifted production entitlements and lifted royalties has been approximated.







Amounts in US\$ '000	Production Entitlements 2021	Taxes on Income ¹ 2021	Royalties 2021	Fees 2021	Infrastructure improvements 2021	Total 2021
Chile						
National - Tesorería General de la República - Servicios de Impuestos Internos (SII)	-	443,554	-	-	-	443,554
Local - Sierra Gorda - Municipalidad	-	-	-	559	-	559
	-	443,554	-	559	-	444,112
Colombia						
National - Agencia Nacional de Mineria (ANM)	-	-	34,144	-	-	34,144
National - Autoridad Nacional de Licencias Ambientales (ANLA)	-	-	-	266	149	415
National - Direccion de Impuestos y Aduanas Nacionales (DIAN)	-	9,224	-	-	-	9,224
	-	9,224	34,144	266	149	43,783
Democratic Republic of the Congo						
National - Direction Générale des impôts (DGI)	-	299,430	-	-	-	299,430
National - Direction Générale des Recettes Administratives, Judiciaires, Domaniales et de Participation (DGRAD)	-	-	98,257	142	-	98,399
National - Société Nationale d'Électricité (SNEL)	-	-	-	-	57,584	57,584
Regional - Direction des Recettes du Haut-Katanga (DRHKAT)	-	-	-	-	7,517	7,517
Regional - Direction des Recettes du Lualaba (DRLU)	-	-	49,342	-	20,422	69,764
Local - Dilala	-	-	26,864	-	-	26,864
Local - Luilu Sector	-	-	1,219	-	-	1,219
	-	299,430	175,682	142	85,523	560,777

Amounts in US\$ '000	Production Entitlements 2021	Taxes on Income ¹ 2021	Royalties 2021	Fees 2021	Infrastructure improvements 2021	Total 2021
Equatorial Guinea						
National - Ministry of Mines and Hydrocarbons	=	-	-	190	-	190
National - Public Treasury	-	4,826	-	-	-	4,826
National - GEPetrol	104,012 2	-	49,2513	-	-	153,263
	104,012	4,826	49,251	190	-	158,279
Kazakhstan						
Local - Republican State Entity of the State Revenue Authority of Ust-Kamenogorsk City	-	198,828	136,981	245	-	336,055
	-	198,828	136,981	245	-	336,055
Peru						
National - El Fondo Nacional de Financiamiento de la Actividad Empresarial des Estado (FONAFE)	-	-	=	1,523	-	1,523
National - Instituto Geológico Minero y Metalúrgico (INGEMMET)	-	-	-	5,710	-	5,710
National - SUNAT	-	-	12,738	-	-	12,738
National - Superintendencia Nacional de Aduanas y de Administración Tributaria (SUNAT)	-	552,525	111,701	-	-	664,226
	-	552,525	124,439	7,233	-	684,197

- 1 Taxes on income include income taxes paid in Colombia, Peru and Chile relating to Glencore's proportionate ownership interest in independently-managed joint ventures (Cerrejón, Antamina and Collahuasi) amounting to a total of \$855 million.
- 2 Comprises of production entitlement of 1,457k bbls lifted at market price. Production entitlement, which is paid in kind, includes all streams of production payments to the state and state national oil company (NOC) for volumes lifted, excluding royalties. Under the respective production sharing contracts, production entitlements and royalties are calculated on a produced volume basis. However since payments are tied to volumes, the split of total lifted volumes between lifted production entitlement and lifted royalties has been approximated. Glencore does not have full visibility into the prices of all of the Equatorial Guinea state's liftings. Therefore, the numbers above include estimates based on the use of average market prices (versus actual realised prices).
- 3 Comprises of royalties of 690k bbls lifted at market price. Royalties represent a percentage of production paid in kind to the government of Equatorial Guinea. Under the respective production sharing contracts, production entitlements and royalties are calculated on a produced volume basis. However since payments are tied to lifted volumes, the split of total lifted volumes between lifted production and lifted royalties has been approximated. Glencore does not have full visibility into the prices of all of the Equatorial Guinea state's liftings. Therefore, the numbers above include estimates based on the use of average market prices (versus actual realised prices).







Amounts in US\$ '000	Production Entitlements 2021	Taxes on Income ¹ 2021	Royalties 2021	Fees 2021	Infrastructure improvements 2021	Total 2021
South Africa						
National - South African Revenue Service (SARS)	-	212,209	61,761	-	-	273,970
	-	212,209	61,761	-	-	273,970
United States						
Regional - State of Minnesota - Department of Natural Resources	-	-	-	131	-	131
	-	-	-	131	-	131
Zambia ²						
National - Zambia Revenue Authority (ZRA)	-	=	5,490	-	-	5,490
	-	-	5,490	-	-	5,490
Total	126,593	2,307,256	1,379,973	41,951	86,121	3,941,893

¹ Taxes on income include income taxes paid in Colombia, Peru and Chile relating to Glencore's proportionate ownership interest in independently-managed joint ventures (Cerrejón, Antamina and Collahuasi) amounting to a total of \$855 million.

² Minera Aguilar and Mopani were disposed of in 2021.



Payments by government

Payments by project

Payments by region and commodity

Extractive Industries Transparency Initiative Material advances and loans repayable with product

Payments by project

Amounts in US\$ '000	Production Entitlements 2021	Taxes on Income ¹ 2021	Royalties 2021	Fees 2021	Infrastructure improvements 2021	Total 2021
Argentina ²						
Jujuy Province Project - Minera Aguilar / AR Zinc	-	172	571	-	-	743
	-	172	571	-	-	743
Australia						
Entity level	-	363,511	-	-	-	363,511
New South Wales Project - Cobar Copper	-	-	8,709	334	-	9,043
New South Wales Project - Thermal Coal	-	8,289	386,444	8,085	-	402,818
Northern Territory Project - McArthur River Zinc ³	-	-	7,475	3,141	-	10,616
Queensland Project - Aurukun - Bauxite	-	-	-	132	-	132
Queensland Project - Coking Coal	-	-	134,018	3,237	-	137,255
Queensland Project - Ernest Henry Mine Copper	-	-	32,700	1,021	449	34,170
Queensland Project - Mount Isa Mines Copper/Zinc ⁴	-	-	77,750	4,502	-	82,252
Queensland Project - Thermal Coal	-	-	113,503	4,387	-	117,890
Western Australian Project - Murrin Murrin Nickel	-	-	18,186	5,458	-	23,644
	-	371,800	778,785	30,297	449	1,181,331

¹ Taxes on income include income taxes paid in Colombia, Peru and Chile relating to Glencore's proportionate ownership interest in independently-managed joint ventures (Cerrejón, Antamina and Collahuasi) amounting to a total of \$855 million.

⁴ Mount Isa copper operations (including Townsville) previously recorded under our copper department, since moved to our zinc department.

Amounts in US\$ '000	Production Entitlements 2021	Taxes on Income ¹ 2021	Royalties 2021	Fees 2021	Infrastructure improvements 2021	Total 2021
Bolivia						
La Paz Project - Minera Illapa	-	228	-	-	-	228
La Paz Project - Sinchi Wayra	-	396	60	-	-	456
Oruro Project - Minera Illapa	-	92	4,485	-	-	4,577
Potosi Project - Minera Illapa	-	18	1,499	-	-	1,517
Potosi Project - Sinchi Wayra	=	104	5,444	-	-	5,548
	-	838	11,488	-	-	12,326
Cameroon						
Bolongo Project	21,585	6,940	-	-	-	28,525
	21,585	6,940	-	-	-	28,525
Canada						
British Columbia Project - Coking Coal	-	-	-	416	-	416
Entity level	-	119,273	-	-	-	119,273
Ontario Project - Kidd	-	11,046	-	-	-	11,046
Ontario Project - Sudbury	-	4,694	-	-	-	4,694
Ontario Project - various exploration projects	-	-	-	110	-	110
Quebec Project - Matagami	-	11,213	-	-	-	11,213
Quebec Project - Raglan	-	60,684	-	233	-	60,917
Quebec Project - various exploration projects	-	-	-	130	-	130
	-	206,910	-	889	-	207,799

² Minera Aguilar and Mopani were disposed of in 2021.

³ In 2021, McArthur River Mine's royalty return was calculated in accordance with the relevant Northern Territory legislation, a profits-based system that included a capital recognition deduction and an ad valorem component.





Payments by government

Payments by project

Payments by region and commodity

Extractive Industries Transparency Initiative Material advances and loans repayable with product

Amounts in US\$ '000	Production Entitlements 2021	Taxes on Income ¹ 2021	Royalties 2021	Fees 2021	Infrastructure improvements 2021	Total 2021
Chad						
Badila Field Project	893	_	1,237	500	-	2,630
Kibea EXA	-	-	-	500	-	500
Krim EXA	-	-	-	500	-	500
Mangara Field Project	103	-	142	500	-	745
	996	-	1,379	2,000	-	4,375
Chile						
Collahuasi Project - Minera Collahuasi	-	429,000	-	-	-	429,000
II Region Antofagasta Project - Minera Lomas Bayas	-	14,554	-	559	-	15,112
	-	443,554	-	559	-	444,112
Colombia						
Cerrejón Project - Carbones de Cerrejón	-	17,693	33,461	-	-	51,154
Cesar Department Project - Prodeco	-	(8,469)	683	266	149	(7,371)
	-	9,224	34,144	266	149	43,783
Democratic Republic of the Congo						
DRC Copperbelt Region Project - Katanga	-	155,876	165,599	-	78,045	399,520
DRC Copperbelt Region Project - Mutanda	-	143,554	10,082	142	7,479	161,257
	-	299,430	175,681	142	85,524	560,777
Equatorial Guinea						
Block I - Aseng Project	35,456	4,822	14,768	100	-	55,146
Block O - Alen Project	68,556	4	34,483	90	-	103,133
	104,012	4,826	49,251	190	-	158,279

Amounts in US\$ '000	Production Entitlements 2021	Taxes on Income ¹ 2021	Royalties 2021	Fees 2021	Infrastructure improvements 2021	Total 2021
Kazakhstan						
Kazakhstan Project - Kazzinc	-	198,828	136,981	245	-	336,055
	-	198,828	136,981	245	-	336,055
Peru						
Animon Project - Minera Chungar	-	(2,128)	3,614	513	-	1,999
Antamina Project - Minera Antamina	-	343,427	60,998	-	-	404,425
Cusco Project - Minera Antapaccay	-	206,154	48,337	1,705	-	256,196
Huaral Project - Generación Eléctrica Rio Baños	-	(9)	-	-	-	(9)
Huaral Project - Hidroelectrica Tingo	-	652	-	-	=	652
Huarochiri Project - Hidroelectrica Huanchor	-	706	-	-	-	706
Huarochiri Project - Minera Los Quenuales	-	-	1,032	2,717	-	3,749
Junin Project - Minera Vichaycocha	-	-	-	764	-	764
Lima Project - Limitada Huacho	-	(68)	-	-	=	(68)
Oyon Project - Minera Los Quenuales	-	-	1,334	347	-	1,681
Pasco Project - Empresa Administradora Cerro	-	440	1,013	54	-	1,507
Pasco Project - Minera Aurifera Toruna	-	-	-	28	-	28
Pasco Project - Minera Paragsha	-	(270)	-	493	-	223
Pasco Project - Minera San Sebastian	-	-	-	2	-	2
Pasco Project - Óxidos de Pasco	-	5,455	-	2	-	5,457
Vinchos Project - EE-Vinchos Ltda.	-	(8)	-	139	-	131
Yauli Project - Volcan Cia Minera SAA	-	(1,826)	8,111	469	-	6,754
	-	552,525	124,439	7,233	-	684,197

¹ Taxes on income include income taxes paid in Colombia, Peru and Chile relating to Glencore's proportionate ownership interest in independently-managed joint ventures (Cerrejón, Antamina and Collahuasi) amounting to a total of \$855 million.







Payments by countries	- 1	Payments by government	1	Payments by project	- 1	Payments by region and	1	Extractive Industries	-1	Material advances and loans
	- 1					commodity		Transparency Initiative		repayable with product

Amounts in US\$ '000	Production Entitlements 2021	Taxes on Income ¹ 2021	Royalties 2021	Fees 2021	Infrastructure improvements 2021	Total 2021
South Africa						
Limpopo Province Project - Ferroalloys Assets	=	95,695	8,679	-	-	104,374
Mpumalanga Province Project - Thermal Coal	-	33,741	48,688	-	-	82,429
North West Province Project - Ferroalloys Assets	-	82,773	4,394	-	-	87,167
	-	212,209	61,761	-	-	273,970
United States						
North Met Project	-	-	-	131	-	131
	-	_	-	131	-	131
Zambia ²						
Copperbelt Region Project - Mopani	-	-	5,490	-	-	5,490
	-	-	5,490	-	-	5,490
Total	126,593	2,307,256	1,379,971	41,952	86,122	3,941,893

¹ Taxes on income include income taxes paid in Colombia, Peru and Chile relating to Glencore's proportionate ownership interest in independently-managed joint ventures (Cerrejón, Antamina and Collahuasi) amounting to a total of \$855 million.

² Minera Aguilar and Mopani were disposed of in 2021.



Payments by government

Payments by project

Payments by region and commodity

Extractive Industries Transparency Initiative

Material advances and loans repayable with product

Payments by region and commodity

Amounts in US\$ '000	Production Entitlements 2021	Taxes on Income ¹ 2021	Royalties 2021	Fees 2021	Infrastructure improvements 2021	Total 2021
Coal assets						
Australian Coking Coal	-	-	134,018	3,237	-	137,255
Australian Thermal Coal	-	8,289	499,947	12,472	-	520,708
Colombia: Cerrejón	-	17,693	33,461	-	-	51,154
Colombia: Prodeco	-	(8,469)	683	266	149	(7,371)
North America Coking Coal	-	-	-	416	-	416
South African Thermal Coal	-	33,741	48,688	-	-	82,429
	-	51,254	716,797	16,391	149	784,591
Copper assets						
Africa: Katanga, Mutanda, Mopani²	-	299,430	181,171	142	85,524	566,267
Australia: Ernest Henry, Cobar	-	-	41,409	1,355	449	43,213
North America: Polymet	-	-	-	131	-	131
Other South America: Lomas Bayas, Antapaccay	-	220,708	48,337	2,264	-	271,308
South America: Antamina	-	343,427	60,998	-	-	404,425
South America: Collahuasi	-	429,000	-	-	-	429,000
	-	1,292,565	331,915	3,892	85,973	1,714,344
Corporate & entity level						
Entity level	-	482,784	-	262	-	483,046
	-	482,784	-	262	-	483,046
Ferroalloys						
South Africa: Ferroalloys Assets	-	178,468	13,073	-	-	191,541
	-	178,468	13,073	-	-	191,541

Amounts in US\$ '000	Production Entitlements 2021	Taxes on Income ¹ 2021	Royalties 2021	Fees 2021	Infrastructure improvements 2021	Total 2021
Nickel assets						
Australia: Murrin Murrin	-	-	18,186	5,458	-	23,644
North America: Raglan, Sudbury	-	65,378	-	233	-	65,611
	-	65,378	18,186	5,691	-	89,255
Oil assets						
Cameroon	21,585	6,940	-	-	-	28,525
Chad	996	-	1,379	2,000	-	4,375
Equatorial Guinea	104,012	4,826	49,251	190	-	158,279
	126,593	11,766	50,630	2,190	-	191,179
Zinc assets						
Australia: Mount Isa³, McArthur River	-	-	85,225	7,643	-	92,868
Kazakhstan: Kazzinc	-	198,828	136,981	245	-	336,055
North America: Matagami, Kidd	-	22,259	-	110	-	22,369
Other Zinc: Argentina², Bolivia, Peru	-	3,954	27,163	5,528	-	36,645
	-	225,041	249,369	13,526	-	487,937
Total	126,593	2,307,256	1,379,971	41,952	86,122	3,941,893

¹ Taxes on income include income taxes paid in Colombia, Peru and Chile relating to Glencore's proportionate ownership interest in independently-managed joint ventures (Cerrejón, Antamina and Collahuasi) amounting to a total of \$855 million.

² Minera Aguilar and Mopani were disposed of in 2021.

³ Mount Isa copper operations (including Townsville) previously recorded under our copper department, since moved to our zinc department.





Payments by government

Payments by project

Payments by region and commodity

Extractive Industries Transparency Initiative Material advances and loans repayable with product

Extractive Industries Transparency Initiative

We recognise the contribution of EITI's principles of transparency and accountability towards establishing a global standard of good governance for the extractive and commodity trading industries.

As part of our extractive business, our industrial assets in EITI implementing countries contribute, where applicable, to the national EITI reports by providing the relevant EITI disclosure to the multi-stakeholdergroups in country.

Since 2017, we have disclosed our commodity trading payments made to state-owned enterprises (SOEs) in EITI-implementing countries for oil and gas purchases.

The EITI's transparency and accountability principles also cover minerals sold by SOEs in EITI-implementing countries. As such, we disclose the payments we made to SOEs in EITI-implementing countries for the purchases of minerals and metals.

Our commodity trading payments disclosures are aligned to the EITI Reporting Guidelines for companies buying oil, gas and minerals from governments and SOEs, which were published at the end of 2021.

Oil and gas

Payments for crude oil and gas purchased from state-owned enterprises in EITI countries.

To the extent possible, we have provided information detailing the purchases of oil and gas from SOEs or majority state-owned enterprises in EITI-implementing countries in line with their EITI commitment to more detailed disclosures. This excludes purchases from counterparties in EITI countries where the EITI requirement 4.2 is not applicable. We believe that the level of detail disclosed furthers the EITI's objective of increased transparency and governance, as well as supporting civil society to hold governments to account.

During 2021, we did not enter into any oil and gas swap transactions with SOEs in EITI countries.

Counterparty	Counterparty country	Load port	Buying entity	Volume (thousand barrels)	Grade	Incoterm	Bill of lading date	Type of oil
Societe des hydrocarbures du Tchad	Chad	Cameroon	Glencore Energy UK Ltd	913.07	Doba	FOB	29/03/2021	Equity Production from NOCs owned domestic fields
Societe des hydrocarbures du Tchad	Chad	Cameroon	Glencore Energy UK Ltd	949.60	Doba	FOB	19/05/2021	Equity Production from NOCs owned domestic fields
Societe des hydrocarbures du Tchad	Chad	Cameroon	Glencore Energy UK Ltd	998.48	Doba	FOB	25/06/2021	Equity Production from NOCs owned domestic fields
Societe des hydrocarbures du Tchad	Chad	Cameroon	Glencore Energy UK Ltd	942.82	Doba	FOB	12/08/2021	Equity Production from NOCs owned domestic fields
Societe des hydrocarbures du Tchad	Chad	Cameroon	Glencore Energy UK Ltd	952.88	Doba	FOB	29/09/2021	Equity Production from NOCs owned domestic fields

Aggregated value: US\$ 333,734,989

Payments for oil purchased from state-owned enterprises (50% or more) in non-EITI countries

We have aggregated this information by volume and value only as these countries have not committed to detailed disclosures.

Volume (000 barrels) Value (US\$) 106,694 6,696,639,774

Payments for oil originating from the Republic of South Sudan

As in previous years, taking the Republic of South Sudan's (RSS) constitutional framework into account, we are disclosing purchases from the RSS.

In 2021, we did not purchase RSS origin crude oil (state production) or oil directly from an RSS state-owned enterprise.







Metals and minerals

Payments for metals and minerals purchased from state-owned enterprises in EITI countries.

To the extent possible, we have provided information on purchases of metals and minerals from SOEs or majority state-owned enterprises in EITI countries. Glencore International AG was the buying entity for all purchases.

Counterparty	Counterparty country	Load port	Volume (MT)	Commodity	Incoterm	Bill of lading date
Talco Management Ltd	Tajikistan	Poti	1,183	Aluminium	FOB	15/03/2021
Talco Management Ltd	Tajikistan	Poti	468	Aluminium	FOB	15/04/2021
Talco Management Ltd	Tajikistan	Poti	111	Aluminium	FOB	15/03/2021
Talco Management Ltd	Tajikistan	Poti	201	Aluminium	FOB	15/04/2021
Talco Management Ltd	Tajikistan	Poti	45	Aluminium	FOB	15/03/2021
Talco Management Ltd	Tajikistan	Poti	109	Aluminium	FOB	15/04/2021
Talco Management Ltd	Tajikistan	Poti	285	Aluminium	FOB	15/04/2021
Talco Management Ltd	Tajikistan	Poti	133	Aluminium	FOB	15/04/2021
Talco Management Ltd	Tajikistan	Poti	267	Aluminium	FOB	15/04/2021
Talco Management Ltd	Tajikistan	Poti	466	Aluminium	FOB	15/04/2021
Talco Management Ltd	Tajikistan	Poti	135	Aluminium	FOB	15/04/2021
Talco Management Ltd	Tajikistan	Poti	133	Aluminium	FOB	07/05/2021
Talco Management Ltd	Tajikistan	Poti	133	Aluminium	FOB	15/04/2021
Talco Management Ltd	Tajikistan	Poti	132	Aluminium	FOB	25/05/2021
Talco Management Ltd	Tajikistan	Poti	67	Aluminium	FOB	15/04/2021

Counterparty	Counterparty country	Load port	Volume (MT)	Commodity	Incoterm	Bill of lading date
Talco Management Ltd	Tajikistan	Poti	466	Aluminium	FOB	15/04/2021
Talco Management Ltd	Tajikistan	Poti	199	Aluminium	FOB	25/05/2021
Talco Management Ltd	Tajikistan	Poti	601	Aluminium	FOB	01/06/2021
Talco Management Ltd	Tajikistan	Poti	334	Aluminium	FOB	25/05/2021
Talco Management Ltd	Tajikistan	Poti	200	Aluminium	FOB	27/06/2021
Talco Management Ltd	Tajikistan	Poti	199	Aluminium	FOB	27/06/2021
Talco Management Ltd	Tajikistan	Poti	134	Aluminium	FOB	11/07/2021
Talco Management Ltd	Tajikistan	Poti	420	Aluminium	FOB	04/07/2021
Talco Management Ltd	Tajikistan	Poti	45	Aluminium	FOB	11/07/2021
Talco Management Ltd	Tajikistan	Poti	241	Aluminium	FOB	11/07/2021
Talco Management Ltd	Tajikistan	Poti	199	Aluminium	FOB	11/07/2021
Talco Management Ltd	Tajikistan	Poti	179	Aluminium	FOB	18/07/2021
Talco Management Ltd	Tajikistan	Poti	135	Aluminium	FOB	18/07/2021
Talco Management Ltd	Tajikistan	Poti	247	Aluminium	FOB	01/10/2021
Talco Management Ltd	Tajikistan	Poti	400	Aluminium	FOB	01/10/2021
Talco Management Ltd	Tajikistan	Poti	195	Aluminium	FOB	01/10/2021
Talco Management Ltd	Tajikistan	Poti	182	Aluminium	FOB	01/10/2021
Talco Management Ltd	Tajikistan	Poti	445	Aluminium	FOB	01/10/2021







Counterparty	Counterparty country	Load port	Volume (MT)	Commodity	Incoterm	Bill of lading date	Counterparty	Counterparty country	Load port	Volume (MT)	Commodity	Incoterm	Bill of lading date
Talco Management Ltd	Tajikistan	Poti	157	Aluminium	FOB	01/10/2021	Compagnie Camerounai	Cameroon	Douala	228	Aluminium	CIF	15/03/2021
Talco Management Ltd	Tajikistan	Poti	179	Aluminium	FOB	24/08/2021	Compagnie Camerounai	Cameroon	Douala	654	Aluminium	CIF	20/03/2021
Talco Management Ltd	Tajikistan	Poti	268	Aluminium	FOB	24/08/2021	Compagnie Camerounai	Cameroon	Douala	301	Aluminium	CIF	27/03/2021
Talco Management Ltd	Tajikistan	Poti	628	Aluminium	FOB	01/10/2021	Compagnie Camerounai	Cameroon	Douala	756	Aluminium	CIF	06/04/2021
Compagnie Camerounai	Cameroon	Douala	244	Aluminium	CIF	26/01/2021	Compagnie Camerounai	Cameroon	Douala	93	Aluminium	CIF	21/04/2021
Compagnie Camerounai	Cameroon	Douala	303	Aluminium	CIF	18/02/2021	Compagnie Camerounai	Cameroon	Douala	75	Aluminium	CIF	24/04/2021
Compagnie Camerounai	Cameroon	Douala	25	Aluminium	CIF	26/03/2021	Compagnie Camerounai	Cameroon	Douala	175	Aluminium	CIF	27/04/2021
Compagnie Camerounai	Cameroon	Douala	323	Aluminium	CIF	17/05/2021	Compagnie Camerounai	Cameroon	Douala	151	Aluminium	CIF	05/05/2021
Compagnie Camerounai	Cameroon	Douala	251	Aluminium	CIF	28/05/2021	Compagnie Camerounai	Cameroon	Douala	253	Aluminium	CIF	08/05/2021
Compagnie Camerounai	Cameroon	Douala	51	Aluminium	CIF	18/06/2021	Compagnie Camerounai	Cameroon	Douala	100	Aluminium	CIF	11/05/2021
Compagnie Camerounai	Cameroon	Douala	452	Aluminium	CIF	01/07/2021	Compagnie Camerounai	Cameroon	Douala	202	Aluminium	CIF	22/05/2021
Compagnie Camerounai	Cameroon	Douala	540	Aluminium	CIF	08/01/2021	Compagnie Camerounai	Cameroon	Douala	252	Aluminium	CIF	09/06/2021
Compagnie Camerounai	Cameroon	Douala	346	Aluminium	CIF	14/01/2021	Compagnie Camerounai	Cameroon	Douala	50	Aluminium	CIF	19/06/2021
Compagnie Camerounai	Cameroon	Douala	375	Aluminium	CIF	02/02/2021	Compagnie Camerounai	Cameroon	Douala	202	Aluminium	CIF	28/06/2021
Compagnie Camerounai	Cameroon	Douala	101	Aluminium	CIF	13/02/2021	Compagnie Camerounai	Cameroon	Douala	228	Aluminium	CIF	05/07/2021
Compagnie Camerounai	Cameroon	Douala	100	Aluminium	CIF	16/02/2021	Compagnie Camerounai	Cameroon	Douala	127	Aluminium	CIF	14/09/2021
Compagnie Camerounai	Cameroon	Douala	326	Aluminium	CIF	01/03/2021	Compagnie Camerounai	Cameroon	Douala	326	Aluminium	CIF	20/09/2021
Compagnie Camerounai	Cameroon	Douala	706	Aluminium	CIF	13/03/2021	Compagnie Camerounai	Cameroon	Douala	352	Aluminium	CIF	26/09/2021





Counterparty	Counterparty country	Load port	Volume (MT)	Commodity	Incoterm	Bill of lading date	Counterparty	Counterparty country	Load port	Volume (MT)	Commodity	Incoterm	Bill of lading date
Compagnie Camerounai	Cameroon	Douala	126	Aluminium	CIF	27/10/2021	Compagnie Camerounai	Cameroon	Douala	201	Aluminium	CIF	05/08/2021
Compagnie Camerounai	Cameroon	Douala	151	Aluminium	CIF	24/11/2021	Compagnie Camerounai	Cameroon	Douala	227	Aluminium	CIF	17/08/2021
Compagnie Camerounai	Cameroon	Douala	301	Aluminium	CIF	22/07/2021	Compagnie Camerounai	Cameroon	Douala	277	Aluminium	CIF	23/08/2021
Compagnie Camerounai	Cameroon	Douala	152	Aluminium	CIF	30/07/2021	Compagnie Camerounai	Cameroon	Douala	405	Aluminium	CIF	03/09/2021
Compagnie Camerounai	Cameroon	Douala	251	Aluminium	CIF	13/08/2021	Compagnie Camerounai	Cameroon	Douala	787	Aluminium	CIF	08/09/2021
Compagnie Camerounai	Cameroon	Douala	177	Aluminium	CIF	30/09/2021	Compagnie Camerounai	Cameroon	Douala	278	Aluminium	CIF	17/09/2021
Compagnie Camerounai	Cameroon	Douala	782	Aluminium	CIF	06/10/2021	Compagnie Camerounai	Cameroon	Douala	25	Aluminium	CIF	28/09/2021
Compagnie Camerounai	Cameroon	Douala	358	Aluminium	CIF	07/10/2021	Compagnie Camerounai	Cameroon	Douala	205	Aluminium	CIF	29/09/2021
Compagnie Camerounai	Cameroon	Douala	202	Aluminium	CIF	16/10/2021	Compagnie Camerounai	Cameroon	Douala	51	Aluminium	CIF	27/11/2021
Compagnie Camerounai	Cameroon	Douala	152	Aluminium	CIF	22/10/2021	Compagnie Camerounai	Cameroon	Douala	77	Aluminium	CIF	29/11/2021
Compagnie Camerounai	Cameroon	Douala	51	Aluminium	CIF	23/10/2021	Compagnie Camerounai	Cameroon	Douala	102	Aluminium	CIF	01/12/2021
Compagnie Camerounai	Cameroon	Douala	50	Aluminium	CIF	02/11/2021	Compagnie Camerounai	Cameroon	Douala	26	Aluminium	CIF	15/12/2021
Compagnie Camerounai	Cameroon	Douala	73	Aluminium	CIF	06/11/2021	Compagnie Camerounai	Cameroon	Douala	50	Aluminium	CIF	26/07/2021
Compagnie Camerounai	Cameroon	Douala	832	Aluminium	CIF	14/12/2021	Compagnie Camerounai	Cameroon	Douala	76	Aluminium	CIF	29/07/2021
Compagnie Camerounai	Cameroon	Douala	127	Aluminium	CIF	31/01/2021	Compagnie Camerounai	Cameroon	Douala	0	Aluminium	Not assigned	31/12/2021
Compagnie Camerounai	Cameroon	Douala	380	Aluminium	CIF	01/06/2021	Aggregated val	lue: US\$59,466,957	•				
Compagnie Camerounai	Cameroon	Douala	202	Aluminium	CIF	11/06/2021							
Compagnie Camerounai	Cameroon	Douala	254	Aluminium	CIF	29/06/2021							





Counterparty	Counterparty country	Load port	Volume (MT)	Commodity	Incoterm	Bill of lading date
Minmetals (UK) Ltd	UK	Gdansk	3,894	Copper	CIFCY	02/05/2021, 05/2022
Minmetals (UK) Ltd	UK	Shanghai	593	Copper	EXW	07/2021
Mopani Copper Mines plc	Zambia	Kitwe	100,080	Copper	FCA	04/2021 - 05/2022
Mopani Copper Mines plc	Zambia	Dar es Salam	381	Copper	DAP	07/2021 - 05/2022
Minera Chinalco Peru SA	Peru	Callao	76,432	Copper	FCA/FOB	09/2020 - 02/2022
Minera Las Bambas SA	Peru	Callao	312	Molybdenum	CIFCY	04-05/2021
Minera Las Bambas SA	Peru	Matarani	1,214	Molybdenum	CIF CY/ DAP	10/2020-06/2021
Chambishi Metals plc	Zambia	Kitwe	5,595	Copper	DAP	03/2021-02/2022

Aggregated value: US\$1,106,137,793

Counterparty	Counterparty country	Load port	Volume (MT)	Commodity	Incoterm	Bill of lading date
PT Antam	Indonesia	Surabaya	27.735	Nickel	CIF	24/08/2021
PT Antam	Indonesia	Surabaya	27.779	Nickel	CIF	24/08/2021
PT Antam	Indonesia	Surabaya	22.385	Nickel	CIF	24/08/2021
PT Antam	Indonesia	Surabaya	22.295	Nickel	CIF	24/08/2021
PT Antam	Indonesia	Surabaya	27.592	Nickel	CIF	29/08/2021
PT Antam	Indonesia	Surabaya	28.059	Nickel	CIF	29/08/2021
PT Antam	Indonesia	Surabaya	27.745	Nickel	CIF	29/08/2021
PT Antam	Indonesia	Surabaya	27.877	Nickel	CIF	29/08/2021
PT Antam	Indonesia	Surabaya	22.65	Nickel	CIF	29/08/2021
PT Antam	Indonesia	Surabaya	22.318	Nickel	CIF	29/08/2021
PT Antam	Indonesia	Surabaya	22.283	Nickel	CIF	29/08/2021
PT Antam	Indonesia	Surabaya	22.186	Nickel	CIF	29/08/2021
PT Antam	Indonesia	Surabaya	50.094	Nickel	CIF	30/09/2021
PT Antam	Indonesia	Surabaya	50.043	Nickel	CIF	30/09/2021
PT Antam	Indonesia	Surabaya	50.313	Nickel	CIF	30/09/2021
PTAntam	Indonesia	Surabaya	50.063	Nickel	CIF	01/10/2021

Aggregated value: US\$9,109,268







Payments by countries | Payments by government | Payments by project | Payments by region and commodity | Extractive Industries | Material advances and loans repayable with product | Transparency Initiative | Repayable with product | Payments by region and commodity | Extractive Industries | Material advances and loans | Payments by region and commodity | Extractive Industries | Payments by region and commodity | Payments by region and commodity | Extractive Industries | Payments by region and commodity | Payments by region and commodi

Counterparty	Counterparty country	Load port	Volume (MT)	Commodity	Incoterm	Bill of lading date
La Societe Nationale	Mauritania	Nouadhibou	150,883	Iron Ore	FOB	18/08/2021
La Societe Nationale	Mauritania	Nouadhibou	147,305	Iron Ore	FOB	05/09/2021
La Societe Nationale	Mauritania	Nouadhibou	149,118	Iron Ore	FOB	10/09/2021
La Societe Nationale	Mauritania	Nouadhibou	151,403	Iron Ore	FOB	17/09/2021
La Societe Nationale	Mauritania	Nouadhibou	148,575	Iron Ore	FOB	03/10/2021
La Societe Nationale	Mauritania	Nouadhibou	153,640	Iron Ore	FOB	14/10/2021
La Societe Nationale	Mauritania	Nouadhibou	152,851	Iron Ore	FOB	19/10/2021
La Societe Nationale	Mauritania	Nouadhibou	146,678	Iron Ore	FOB	31/10/2021
La Societe Nationale	Mauritania	Nouadhibou	152,591	Iron Ore	FOB	15/11/2021
La Societe Nationale	Mauritania	Nouadhibou	152,670	Iron Ore	FOB	01/12/2021
La Societe Nationale	Mauritania	Nouadhibou	151,886	Iron Ore	FOB	06/12/2021
La Societe Nationale	Mauritania	Nouadhibou	149,052	Iron Ore	FOB	22/12/2021
La Societe Nationale	Mauritania	Nouadhibou	147,197	Iron Ore	FOB	26/12/2021
La Societe Nationale	Mauritania	Nouadhibou	151,166	Iron Ore	FOB	28/12/2021

Aggregated value: US\$684,449,044

Payments made to state-owned entities (50% or more) for the purchase of minerals and metals in non-EITI supporting countries during 2021

We have aggregated this information by value only as these countries have not committed to detailed disclosures.

During 2021, we purchased coal, aluminium, copper metal, copper and molybdenum concentrates, iron ore and lead and zinc metal and concentrates with an aggregated value of US\$6,312,631,825 billion.





Payments by government

Payments by project

Payments by region and commodity

Extractive Industries Transparency Initiative Material advances and loans repayable with product

Material advances and loans repayable with product

Glencore has, for many years, published information on its material advances and loans repayable with product in its Annual Report in line with IFRS since its public listing in 2011. These types of loans can provide countries and SOEs with substantial benefits, particularly where a country or SOE is unable to obtain funding from financial markets or other more traditional routes.

We are aware of increasing stakeholder interest and desire for more information around material loans repayable with product (also referred to as 'resource-backed loans') and are supportive of the drive towards greater transparency in this area.

We disclose relevant information on the material advances and loans repayable with product that we have provided. In response to the 2021 EITI Reporting Guidelines, we are disclosing relevant information on our resource backed loans, to the extent the information is not commercially sensitive or confidential.

During 2021, we did not enter into any new material advances and loans, including resource-backed loans, for oil, gas, metals or minerals with SOEs in EITI member countries. where the repayment term was longer than one year.

Material advances repayable with product (non-current)

US\$ million	2021	2020
Counterparty		
Mopani transaction debt	881	-
Société Nationale d'Electricité (SNEL) power advances	304	312
Chad State National Oil Company	293	347
Société Nationale des Pétroles du Congo	129	156
Other ¹	66	519
Total	1,673	1,334

¹ Comprises no individually material items.

Mopani

On 31 March 2021, Glencore completed the disposal of its 90% interest in Mopani to ZCCM Investments Holdings plc, the holder of the remaining 10% interest in Mopani, in exchange for US\$1 and the rights to offtake copper and other metals from Mopani until US\$1.5 billion of existing intercompany debt (the 'transaction debt') has been repaid to Glencore. The transaction debt attracts interest at a floating benchmark rate plus 3%. The repayment of the transaction debt is, in substance, based on Glencore receiving physical product deliveries from Mopani through its offtake rights and retaining

defined percentages of Mopani's annual gross revenues until the transaction debt is fully repaid. On the date of completion, the fair value of the transaction debt was determined to be US\$838 million (see note 26 of the 2021 Annual Report). As at 31 December 2021, US\$904 million of debt is outstanding, of which US\$881 million is due after 12 months and is presented above and US\$23 million is due within 12 months and is included in Accounts receivable.

SNEL power advances

In early 2012, a joint agreement with Société Nationale d'Électricité (SNEL), the Democratic Republic of the Congo's (DRC) national electricity utility, was signed whereby Glencore's operations would contribute US\$375 million to a major electricity infrastructure refurbishment programme, including transmission and distribution systems. This facilitated a progressive increase in power availability to 450 megawatts by the end of the first quarter of 2021. Funding commenced in the second guarter of 2012 and completed in the fourth guarter of 2021. The loans are being repaid via discounts on electricity purchases.

Chad State National Oil Company

Glencore has provided a net US\$321 million (2020: US\$359 million) to the Chad State National Oil Company (SHT) to be repaid through future oil deliveries over ten years. As at 31 December 2021, the advance is net of US\$604 million (2020: US\$714 million) provided by a syndicate of lenders, the repayment terms of which are contingent upon and connected to the receipt of oil due from SHT under the prepayment. Of the net amount advanced. US\$293 million (2020: US\$347 million) is receivable after 12 months and is presented within Other non-current receivables and loans and US\$31 million (2020: US\$12 million) is due within 12 months and included within Accounts receivable.

Société Nationale des Pétroles du Congo (SNPC)

Glencore has provided a net US\$156 million (2020: US\$156 million) to SNPC repayable through future oil deliveries over five years. As at 31 December 2021, the advance is net of US\$498 million (2020: US\$498 million) provided by the lenders, the repayment terms of which are contingent upon and connected to the future receipt of oil contractually due from SNPC. Of the net amount advanced, US\$129 million (2020: US\$156 million) is due after 12 months and is presented within Other long-term receivables and loans and US\$27 million (2020: US\$Nil) is due within 12 months and included within Accounts receivable.



Appendix One – Group Tax Policy

Appendix Two – Detailed country disclosures

Glossary

Important notice

Further information



Additional information







Appendix One -Appendix Two -Group Tax Policy Detailed country disclosures Glossarv

Further information

About this report

About this report

Basis of preparation and scope

This report has been prepared as required by the Transparency Directive Amending Directive (2013/50/EU), with the disclosure of payments to governments, in line with Chapter 10 of the EU Accounting Directive (2013/34/EU) and includes a voluntary additional report of payments by 'regions and commodity'.

The presentation of taxes, production entitlements, royalties and other payments to governments is on a cash-paid basis during the reporting period. We convert in-kind payments into monetary value at the date of settlement. The report includes all such payments for activities that relate to exploration, discovery, development and extraction of minerals, oil, coal deposits and other materials resulting from extracting activities of each of our operations.

Payments made to a government as a single payment or as a series of related payments of £86.000 (EUR 100.000) or more made in a financial year form part of this report.

We have reviewed the payments of bonus and dividend payments to governments during the reporting period and found that no such payments were made.

In line with the requirements of the EU Accounting Directive, this report excludes payments related to refining, processing, marketing and trading, as these are not in the

scope of the EU Accounting Directive, however such payments are provided as an additional voluntary disclosure on page 15, to reconcile to the Group's overall payments to governments as presented in our annual Sustainability Report. This should further be read alongside the Basis of Reporting, which provides a definition for the total amount of payments made to governments (not reported in accordance with the EU Accounting Directive) and can be found on glencore.com/publications.

We have also included information, for those countries compliant with the Extractive Industries Transparency Initiative (EITI), on commodity trading payments to state-owned (50% or more) enterprises for oil as well as metals and minerals, having regard to the EITI's reporting guidelines for companies buying oil, gas and minerals from governments.

Glencore plc, as parent of the Group, has prepared the report on a consolidated basis, adjusted for Glencore's proportionate share of payments by various material associates and independently-managed joint ventures that are accounted for using the equity method, notably Cerrejón, Antamina and Collahuasi, but are otherwise reported on within the Group's underlying segment results on a proportionate consolidation basis.

Glencore supports the voluntary Tax Transparency Code in Australia, and our Australian business publishes a separate report to meet the requirements of the Australian Tax Transparency Code.

Appendix One -**Group Tax Policy**

Important notice

Introduction

The activities of resource companies, and the payments we make, support governments to realise value from their natural resources. Governments can use the taxes and royalties that we pay to fund public services and infrastructure that improve their people's quality of life.

This Tax Policy sets out our approach to taxation and towards management and control over our tax affairs and sets out the general framework within which Glencore operates when considering tax-related issues.

We are required to abide by this policy and follow its approach and principles regarding corporate income tax, withholding tax and all other direct and indirect government imposts, including royalties, wherever levied.

This policy has been approved by the Board of Directors of Glencore plc

Who does this apply to?

This policy applies to all employees, directors and officers, as well as contractors under Glencore's day-to-day operational direction. working for a Glencore office or industrial asset directly or indirectly controlled or operated by Glencore plc worldwide.

We assert our influence over joint ventures we don't control or operate to encourage them to act in a manner consistent with the intent of this policy.

What is our commitment?

In accordance with our overarching Code of Conduct, we are committed to complying with all applicable tax laws, rules and regulations, without exception.

We aim to achieve an optimal tax position for Glencore. This does not mean the lowest tax result possible in the short term, but rather the optimal tax result, taking into account sustainability and continuity of the positions taken over the longer term. We may seek to take steps to procure advantage of reliefs and incentives available under applicable laws and double tax treaties. We undertake any corporate and/or transaction structuring with an economic and commercial substance. consistent with our commitment to be good corporate fiscal citizens.

Glencore, therefore, does not, and will not, enter artificial arrangements in order to avoid taxation or to defeat the stated purpose of the tax legislation. Glencore also does not and will not, undertake aggressive tax planning. When deemed necessary, we seek external advice in relation to areas of complexity or uncertainty to support the Glencore Group in understanding the tax consequences of its commercial and economic activities and complying with those effects.

Glencore welcomes fiscal transparency, as it encourages the responsible management of revenues from extractive activities. Social investment forms part of our contribution to the communities where we operate.

We support programmes in community development, enterprise and job creation, health, education and the environment.





Appendix One -Group Tax Policy

Appendix Two -Detailed country disclosures Glossarv

Important notice

Further information

Prevention of facilitation of tax evasion

Glencore does not tolerate tax evasion of any kind, including facilitation of tax evasion by our people and others acting on Glencore's behalf.

Facilitation of tax evasion may expose Glencore to significant adverse consequences such as serious damage to the Glencore Group's reputation as well as civil and criminal liability.

We implement procedures which seek to prevent any such facilitation.

Tax risk management and governance

As tax legislation is often complex and its application may be unclear, it is impossible to ensure that our interpretation of our obligations will always be accepted by tax authorities. Therefore, we aim to ensure we are aware of all relevant tax risks, including in relation to compliance matters, financial reporting, tax planning, tax audits and legislative developments.

We have established policies which govern our approach to identifying, managing and mitigating tax risks. Identified tax risks are actively managed within an appropriate tax risk framework and control procedures. Significant risks are routinely reported to the Board and Audit Committee. Potential material risks are to be assessed for the likelihood of occurrence and the negative financial or reputational impact on Glencore and its objectives.

Tax compliance

Glencore aims to minimise the administrative burden involved in tax compliance while fully

and efficiently complying with the tax laws, rules and regulations in the jurisdictions in which we operate. In particular, we aim to make tax returns, claims, elections and payments accurately and on time while we seek to avoid or minimise interest charges and penalties suffered.

Tax authorities

Glencore recognises the important role of all tax authorities in the various jurisdictions in which we operate, acknowledging them as stakeholders in our business. We are transparent and proactive in all interactions with tax authorities. All Glencore Group companies should seek to maintain constructive, collaborative and professional relationships with local tax authorities, based on transparency and trust.

We recognise that on occasion there will be areas in which our legal interpretation may differ from that of tax authorities and where the tax treatment of activities and transactions is uncertain. In such cases, we will engage in proactive discussions with the relevant tax authority with a view to bringing matters to a reasonable conclusion as rapidly and equitably as possible.

We are committed to being a good corporate fiscal citizen aiming for sustainability in relation to tax.

Transfer pricing

Transactions between Glencore Group companies must comply with the arm's length principle as defined in the Organisation for Economic Co-operation and Development (OECD) Transfer Pricing Guidelines for Multinational Enterprises and

Tax Administrations and included in Article 9 of the OECD Model Tax Convention. There should be no exceptions to this rule.

Having local transfer pricing documentation in a local file is mandatory within the Glencore Group and legally required by many tax jurisdictions. Apart from limited exceptions approved by the Group Tax team, every relevant transaction must be addressed in a relevant local file.

Tax resources

Any tax work should be prepared by personnel with an adequate technical understanding of local tax legislation and then reviewed by an experienced tax specialist. As a general/preferable rule, where possible, we seek to perform this work in-house.

Where the required expertise is not available in-house, external tax advisors may be engaged on the condition that they understand and comply with all aspects of this policy.

Roles and responsibilities

The Group CFO has overall responsibility for tax matters and is specifically responsible for approving this policy and informing the Audit Committee of material tax planning developments and substantial tax risks.

The Group Tax team is responsible for day-to-day tax work, development of this policy implementation and tax risk management.

Speaking openly

We are each responsible for ensuring that we meet our commitments. We expect our

employees and contractors to speak openly and raise concerns about possible breaches of the Code of Conduct and this policy with their manager, supervisor or via other available reporting channels. Our Raising Concerns platform is available to employees, contractors and external parties. Glencore takes concerns seriously and handles them promptly.

Glencore has zero tolerance for retaliation against anyone who speaks openly about conduct they believe is unethical, illegal or not in line with our Code of Conduct and policies, even if the concern isn't substantiated, as long as they have not knowingly made a false report.

Consequences

Our policies support our Values and Code of Conduct and reflect what is important to us. Glencore takes breaches of our policies seriously. Depending on the severity of the breach, consequences may range from a warning to termination of employment.

Additional resources

Internal

- Our Values
- Code of Conduct

External

- HMRC Framework for Co-operative Compliance
- OECD Transfer Pricing Guidelines for Multinational Enterprises and Tax Administrations
- OECD Model Tax Convention







Appendix One -Group Tax Policy

Appendix Two -Detailed country disclosures Glossary

Important notice

Further information

Appendix Two -**Detailed country disclosures**

During the year, we have received specific requests from civil society organisations and other interested stakeholders for a breakdown of the contributions we make in the Democratic Republic of the Congo and South Africa.

Democratic Republic of the Congo

The following details our payments to the DRC government from 2019 to 2021:

US\$'000		Payroll ¹		S	tate Royaltie	s	Corporate Tax			
Year	Katanga	Mutanda	Total DRC	Katanga	Mutanda	Total DRC	Katanga	Mutanda	Total DRC	
2019	30,768	24,513	55,281	51,617	96,009	147,626	28,401	328,779	357,180	
2020	28,100	17,744	45,844	116,171	161	116,332	15,044	25,650	40,694	
2021	29,641	8,769	38,410	165,599	10,083	175,682	155,876	143,554	299,430	
Total	88,509	51,026	139,535	333,387	106,253	439,640	199,321	497,983	697,304	

US\$'000	Provi	incial (Road)	taxes		Export Taxes		Import Taxes			
Year	Katanga Mutanda Total DRC		Katanga	Mutanda Total DRC		Katanga	Mutanda	Total DRC		
2019	16,410	18,795	35,205	16,441	19,449	35,890	85,547	31,336	116,883	
2020	31,650	-	31,650	31,332	12	31,344	83,559	1,381	84,940	
2021	26,720	2,820	29,540	85,002	4,560	89,562	81,717	43,024	124,741	
Total	74,780	21,615	96,395	132,775	24,021	156,796	250,823	75,741	326,564	

US\$'000	Central Ba	ınk tax on re	oatriations		Other ²		Total Tax			
Year	Katanga	Mutanda	Total DRC	Katanga	Mutanda	Total DRC	Katanga	Mutanda	Total DRC	
2019	5,840	2,318	8,158	61,027	26,157	87,184	296,051	547,356	843,407	
2020	1,589	367	1,956	52,714	18,187	70,901	360,159	63,502	423,661	
2021	7,372	393	7,765	64,378	26,642	91,020	616,305	239,845	856,150	
Total	14,801	3,078	17,879	178,119	70,986	249,105	1,272,515	850,703	2,123,218	

- Payroll taxes include payments made by the employer only.
 Other includes withholding tax, previously separately shown.







About this report Appendix One -Appendix Two – Detailed country disclosures Glossary Important notice Further information Group Tax Policy

South Africa

The following details our payments to the South African government from 2019 to 2021:

US\$'000		Payroll ¹		9	State Royaltie	es	Corporate Tax			
Year	Ferroalloys	Coal	Total Extractive	Ferroalloys	Coal	Total Extractive	Ferroalloys	Coal	Total Extractive	
2019	4,109	2,374	6,483	11,712	11,301	23,013	62,214	11,436	73,650	
2020	2,720	1,694	4,414	8,103	7,116	15,219	48,135	13,913	62,048	
2021	4,091	2,570	6,661	4,394	57,367	61,761	82,773	129,436	212,209	
Total	10,920	6,638	17,558	24,209	75,784	99,993	193,122	154,785	347,907	

US\$'000			0	ther		Total Tax					
Year	Ferroalloys	Coal	Other ²	Total Extractive	Non- Extractive ³	Total South Africa	Ferroalloys	Coal	Other	Non- Extractive	Total South Africa
2019	73,807	43,583	(25,671)	91,719	1,091,755	1,183,474	151,841	68,694	(25,671)	1,091,755	1,286,620
2020	67,418	41,382	(17,809)	90,991	1,233,291	1,324,282	126,376	64,105	(17,809)	1,233,291	1,405,963
2021	76,989	47,629	(20,428)	104,189	1,687,638	1,791,828	168,247	237,002	(20,428)	1,687,638	2,072,459
Total	218,213	132,594	(63,907)	286,900	4,012,684	4,299,584	446,464	369,801	(63,907)	1,226,183	4,765,041

Payroll taxes include payments made by the employer only.
 Amount mainly refers to diesel rebates, not in scope for the EU Accounting Directive.

³ Amount mainly comprises fuel levies within Astron Energy, a refinery and downstream marketing business, which is out of scope for the EU Accounting Directive.







Appendix One -Group Tax Policy

Appendix Two -Detailed country disclosures Glossarv Important notice Further information

Glossary

Unless noted otherwise in the report. the following terms/definitions have the meanings noted below:

Adjusted effective tax rate

Corporate income tax charge of an accounting period divided by the accounting profit before tax, adjusted for significant items (primarily currency translation effects and impairment and carry forward tax adjustments).

Bonuses

Payments to government units related to awards, grants, or transfer of extraction rights. Payments can be in the form of periodic payments or a fixed amount upon signing of a contract, achievement of certain production levels or targets and discovery of (additional) mineral resources or deposits.

Customs / export & import duties

Payments to governments in relation to goods imported into and/or exported from a country. Customs duties are usually imposed on an ad valorem basis, but sometimes on the basis of specific duties charged on particular items. These payments have been voluntarily added to this report.

Dividends

Payments so named to governments, other than dividends to government units in their capacity as ordinary shareholders in an enterprise. Such dividends are normally paid to a government in lieu of production entitlements or royalties.

Payments to governments where no specific service is attached, but rather "levies" on the initial or ongoing right to use an area for exploration, development and/or production. Such fees include licenses, rentals, entry fees and other consideration for licences and concessions.

Government

Any national, regional or local authority of a country and includes any department, agency or undertaking controlled by such an authority.

Infrastructure improvements

Payments to governments, comprising of the provision of public access infrastructure, such as roads and bridges. Payments are either in the form of cash or in-kind contributions (the completed infrastructure). Payments in respect of social or community programs such as building / providing a hospital, school or playground are excluded.

Independently managed joint venture

Joint venture which operates independently from its shareholders. This means that a board of directors not controlled by Glencore, with an independent executive management and corporate functions, including finance and legal, is established to operate the JV. The shareholders' involvement in the JV is typically limited to participation in the board and shareholder governance bodies.

Joint venture (JV)

Any arrangement entered into by two or more parties for the purpose of a specific business undertaking, such as a new project or any other business activity. JVs may be incorporated, where the parties agree to incorporate a separate legal entity, or unincorporated, where there is no creation of a separate legal entity but where the parties are bound by the terms to undertake together a specified commercial activity.

Levv

A levy is a fixed or flat rate tax imposed on specific transactions, items or events. Such levies do include customs/export & import duties.

Municipal recipient entities

These include county councils and city councils.

National recipient entities

These include federal governments and ministries of mines.

Proiect

Operational activities that are governed by a single contract, license, lease, concession or similar legal agreements and form the basis for payment of liabilities to a government. Where multiple such agreements are substantially interconnected, this is considered as a single project. Most of Glencore's extractive operations are covered by operationally and geographically connected contracts and activities.

As a result, the projects reported by Glencore are mainly defined per commodity within an interconnected geographical area.

Production entitlements

Payments to governments based on the volume of output, as mandated in any agreement or license. These mandated volume-based calculations can be paid in cash or in-kind and can be net of any other rovalty payments. In-kind payments are converted to a dollar amount based on the market price prevailing at the date of settlement.

Regional recipient entities

These include regional councils and state governments.

Royalties

Payments to governments in respect of revenue or production related to the extraction of mineral, coal, oil and gas reserves

Taxes on income

Payments to governments based on taxable profits and taxes levied on production. It also includes withholding taxes paid on dividends, interest, royalties and services. These taxes are generally represented as income taxes in the Consolidated Income Statement of Glencore. Taxes levied on consumption such as valueadded taxes, personal income taxes or sales taxes are excluded.

Workforce

References to our workforce include both employees and contractors.





Appendix One -Group Tax Policy

Appendix Two -Detailed country disclosures Glossarv

Important notice

Further information

Important notice

Important notice concerning this report including forward looking statements

This document contains statements that are. or may be deemed to be, "forward looking statements" which are prospective in nature. These forward looking statements may be identified by the use of forward looking terminology, or the negative thereof such as "outlook", "plans", "expects" or "does not expect", "is expected", "continues", "assumes", "is subject to", "budget", "scheduled",

"estimates", "aims", "forecasts", "risks", "intends", "positioned", "predicts", "anticipates" or "does not anticipate", or "believes", or variations of such words or comparable terminology and phrases or statements that certain actions, events or results "may", "could", "should", "shall", "would", "might" or "will" be taken, occur or be achieved. Forwardlooking statements are not based on historical facts, but rather on current predictions, expectations, beliefs, opinions, plans, objectives, goals, intentions and projections about future events, results of operations, prospects, financial condition and discussions of strategy.

By their nature, forward-looking statements involve known and unknown risks and uncertainties, many of which are beyond Glencore's control. Forward looking statements are not quarantees of future performance and may and often do differ materially from actual results. Important

factors that could cause these uncertainties include, but are not limited to, those disclosed in the Risk Management section of this report.

For example, our future revenues from our assets, projects or mines will be based, in part, on the market price of the commodity products produced, which may vary significantly from current levels. These may materially affect the timing and feasibility of particular developments. Other factors include (without limitation) the ability to produce and transport products profitably, demand for our products, changes to the assumptions regarding the recoverable value of our tangible and intangible assets, the effect of foreign currency exchange rates on market prices and operating costs, and actions by governmental authorities, such as changes in taxation or regulation, and political uncertainty.

Neither Glencore nor any of its associates or directors, officers or advisers, provides any representation, assurance or guarantee that the occurrence of the events expressed or implied in any forward-looking statements in this document will actually occur. You are cautioned not to place undue reliance on these forward-looking statements which only speak as of the date of this document.

Except as required by applicable regulations or by law, Glencore is not under any obligation and Glencore and its affiliates expressly disclaim any intention, obligation or undertaking, to update or revise any forward looking statements, whether as a result of new information, future events or otherwise. This document shall not, under any

circumstances, create any implication that there has been no change in the business or affairs of Glencore since the date of this document or that the information contained herein is correct as at any time subsequent to its date.

No statement in this document is intended as a profit forecast or a profit estimate and past performance cannot be relied on as a guide to future performance. This document does not constitute or form part of any offer or invitation to sell or issue, or any solicitation of any offer to purchase or subscribe for any securities.

The companies in which Glencore plc directly and indirectly has an interest are separate and distinct legal entities. In this document, "Glencore", "Glencore group" and "Group" are used for convenience only where references are made to Glencore plc and its subsidiaries in general. These collective expressions are used for ease of reference only and do not imply any other relationship between the companies. Likewise, the words "we", "us" and "our" are also used to refer collectively to members of the Group or to those who work for them. These expressions are also used where no useful purpose is served by identifying the particular company or companies.





Appendix One -Group Tax Policy

Appendix Two -Detailed country disclosures Glossarv

Important notice

Further information

Further information

In addition to this our annual Payments to Governments Report, our annual corporate reporting suite reflects our commitment to transparent disclosure across a broad range of topics:

- 2021 Annual Report
- 2021 Sustainability Report
- 2021 Ethics and Compliance Report
- 2021 Modern Slavery Statement

Glencore plc Baarermattstrasse 3 CH-6340 Baar Switzerland

Tel: +41 41 709 2000 Fax: +41 41 709 3000

E-mail: info@glencore.com

glencore.com

Glencore is one of the world's largest global diversified natural resource companies and a major producer and marketer of more than 60 responsibly sourced commodities that advance everyday life. Through a network of assets, customers and suppliers that spans the globe, we produce, process, recycle, source, market and distribute the commodities that enable decarbonisation while meeting the energy needs of today.

With a strong footprint in over 35 countries in both established and emerging regions for natural resources, Glencore's industrial activities are supported by a global network of more than 30 marketing offices. Glencore's customers are industrial consumers, such as those in the automotive, steel, power generation, battery manufacturing and oil sectors. We also provide financing, logistics and other services to producers and consumers of commodities. Glencore's companies employ around 135,000 people, including contractors.

Our culture

We fulfil our purpose and deliver on our strategy in a manner that reflects our values of safety, integrity, responsibility, openness, simplicity and entrepreneurialism. Only by actively living and breathing these values are we able to ensure our culture is conducive to fulfilling our purpose and delivering on our strategy.

Our purpose

Responsibly sourcing the commodities that advance everyday life.

Our strategy

To sustainably grow total shareholder returns while maintaining a strong investment grade rating and acting as a responsible operator.



Safety

We never compromise on safety. We look out for one another and stop work if it's not safe



Responsibility

We take responsibility for our actions. We talk and listen to others to understand what they expect from us. We work to improve our commercial, social, and environmental performance



Simplicity

We work efficiently and focus on what's important. We avoid unnecessary complexity and look for simple, pragmatic solutions



Integrity

We have the courage to do what's right, even when it's hard. We do what we say and treat each other fairly and with respect



Openness

We're honest and straightforward when we communicate. We push ourselves to improve by sharing information and encouraging dialogue and feedback



Entrepreneurialism

We encourage new ideas and quickly adapt to change. We're always looking for new opportunities to create value and find better and safer ways of working